Life after BERT: What do Other Muppets Understand about Language?

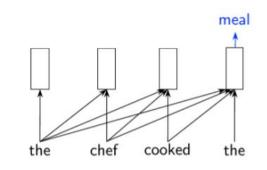
Kevin Zhao

Mentors: Vladislav Lialin, Namrata Shivagunde, Anna Rumshisky

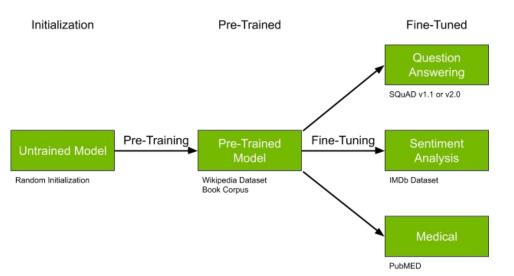
MIT PRIMES Spring Conference (5/22/22)

Pre-training

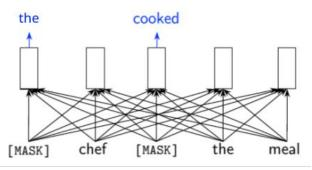
- Pre-train on large collection of texts
 - 10-100s GB of raw, unlabelled text
- Fine-tune on specific task
 - 1-100s MB of text, usually labeled



Language Modeling



Masked Language Modeling



Model analysis

 NLU and NLG benchmarks allow us to compare models

• But they do not provide insight into **why** some models are better than others

- Probing tasks evaluate **specific** capabilities of pre-trained models
 - Often zero-shot (no fine-tuning)







Everything is BERT Nowadays

Out of 14 model analysis papers*

- 9 probe only BERT and/or RoBERTa
- **3** probe 2 different model families
- Only **2** papers probe 3 model families
- No paper probes more than 3

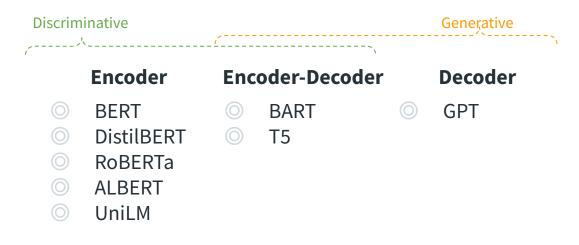
*this selection is not at all exhaustive and most probably skewed towards the papers we knew of in advance



Life After BERT

In our work:

- 8 model families
 - Encoder/Decoder/Seq2seq
 - 5 pre-training objectives
 - + a distilled model
- 29 models in total
- Varying sizes
 - Smallest: 66M
 - Largest: 2.8B



Evaluation framework: oLMpics[§] + Psycholinguistic Eval[®]

	Object Comparison	The size of a nail is usually [MASK] than the size of a fork	smaller, larger		
oLMpics	Age Comparison	A 41 year old person age is [MASK] than a 42 year old person.	younger, older		
	Antonym Negation	It was [MASK] a fracture , it was really a break	not, really		
	Taxonomy Conjunction	A ferry and a biplane are both a type of [MASK]	airplane, craft , boat		
	Always-Never	A chicken [MASK] has horns	never, rarely, sometimes, often, always		
Sycholinguistic	Multi-hop Composition	When comparing a 21 year old, 15 year old, and 19 year old, the [MASK] is oldest.	first, second, third		
	CPRAG	Justin put a house on Park Place. He and his sister spent hours playing [MASK]	monopoly, chess, baseball		
	ROLE	the birthday boy saw which friend the clown had [MASK]	scared		
	NEG	Salmon is not a [MASK]	fish, dog		

Evaluation framework: oLMpics^{*} + Psycholinguistic Eval[®]

- Evaluate **specific** linguistic capabilities
- Zero-shot
 - Evaluate what model learns during pre-training
 - MLM or LM-based
- Left-to-right extension for MLM task
 - Compare the probabilities of a sentence with answer A vs sentence with answer B

$$p = \prod_{j=0}^{n} P(x_j \mid x_{< j})$$

	Age Comp.	Always Never	Object Comp.	Antonym Negation	Taxonomy Conj.	Multi-hop Comp.
Majority	50.6	36.1	50.6	50.2	34.0	34.0
$\operatorname{BERT}_{\operatorname{base}}$	49.4 ± 0.2	13.2 ± 1.2	55.4 ± 1.0	53.8 ± 1.0	46.8 ± 0.6	33.4 ± 0.6
$\operatorname{BERT}_{\operatorname{large}}$	50.6 ± 0.2	22.5 ± 1.3	52.4 ± 1.6	50.8 ± 0.8	$\textbf{53.9} \pm \textbf{0.9}$	$\textbf{33.8} \pm \textbf{0.7}$
BERT _{large} WWM	76.4 ± 1.7	10.7 ± 1.5	55.8 ± 1.1	57.2 ± 0.7	46.4 ± 0.8	33.8 ± 0.7
$RoBERTa_{large}$	98.6 ± 0.1	13.5 ± 1.6	87.4 ± 0.9	$\textbf{74.6} \pm \textbf{0.8}$	45.4 ± 0.4	28.0 ± 1.0
$DistilBERT_{base}$	49.4 ± 0.2	15.0 ± 1.2	51.0 ± 1.3	50.8 ± 0.7	46.8 ± 0.8	34.0 ± 1.0
$DistilRoBERTa_{base}$	45.4 ± 1.2	13.9 ± 1.3	50.8 ± 0.7	51.0 ± 1.0	50.6 ± 1.1	34.0 ± 1.0
AlBERT _{base}	47.0 ± 0.6	23.2 ± 1.2	50.6 ± 0.7	52.6 ± 1.0	-	34.0 ± 1.0
$AlBERT_{large}$	52.8 ± 1.2	30.7 ± 1.0	49.2 ± 0.7	50.2 ± 1.0	-	34.0 ± 1.0
AlBERT _{xlarge}	39.8 ± 0.3	26.1 ± 1.5	50.4 ± 0.8	44.6 ± 1.4	-	32.2 ± 1.2
$AlBERT_{xxlarge}$	95.4 ± 0.4	22.9 ± 0.5	61.0 ± 0.7	66.4 ± 0.5	<u>-</u> 22	34.0 ± 1.0
$AlBERTv2_{base}$	50.6 ± 0.2	21.4 ± 0.9	49.4 ± 0.7	54.2 ± 1.7	-	34.0 ± 1.0
$AlBERTv2_{large}$	51.4 ± 0.6	31.7 ± 1.5	50.6 ± 0.6	55.2 ± 1.3	-	34.0 ± 1.0
$AlBERTv2_{xlarge}$	46.2 ± 0.7	$\textbf{37.9} \pm \textbf{1.9}$	50.6 ± 0.7	62.4 ± 0.9		32.4 ± 0.8
$AlBERTv2_{xxlarge}$	93.8 ± 0.5	23.9 ± 0.7	78.8 ± 0.8	64.8 ± 0.5	-3	34.0 ± 1.0
BART _{large}	49.4 ± 0.2	23.2 ± 1.2	49.4 ± 0.7	49.8 ± 1.0	48.8 ± 0.9	33.8 ± 0.7
$T5_{small}$	49.4 ± 0.2	16.1 ± 1.6	48.2 ± 0.8	47.0 ± 0.9	49.3 ± 0.4	33.8 ± 0.7
$T5_{base}$	49.4 ± 0.2	10.7 ± 1.2	59.0 ± 0.7	53.4 ± 0.8	46.6 ± 0.9	33.6 ± 0.7
$T5_{large}$	94.0 ± 0.4	25.7 ± 0.7	83.2 ± 0.5	64.6 ± 1.4	42.2 ± 1.0	33.8 ± 0.7
$T5_{xl}$	$\textbf{100.0} \pm \textbf{0.0}$	20.4 ± 1.0	$\textbf{90.0} \pm \textbf{0.5}$	68.4 ± 0.8	41.2 ± 0.8	34.4 ± 0.6
$T5v1.1_{small}$	49.4 ± 0.2	34.3 ± 1.8	50.6 ± 0.7	51.4 ± 1.1	48.2 ± 0.7	$\textbf{37.8} \pm \textbf{0.9}$
$T5v1.1_{base}$	50.6 ± 0.2	11.8 ± 1.6	56.0 ± 1.5	45.0 ± 0.8	49.9 ± 0.7	$\textbf{37.6} \pm \textbf{0.9}$
$T5v1.1_{large}$	49.6 ± 0.3	15.7 ± 0.8	50.6 ± 0.8	47.1 ± 1.1	41.7 ± 1.0	33.8 ± 0.7
$T5v1.1_{xl}$	49.4 ± 0.2	23.9 ± 1.8	49.4 ± 0.7	54.2 ± 1.2	$\textbf{53.9} \pm \textbf{0.5}$	33.8 ± 0.7
$\mathrm{UniLM}_{\mathrm{base}}$	47.9±1.6	16.1±0.8	48.0±2.7	43.6±1.3	45.1±1.2	34.8±0.9
$\mathrm{UniLM}_{\mathrm{large}}$	47.9±1.6	19.9±1.3	61.4±1.8	51.2±1.4	50.2±2.1	33.6±0.7
$GPT2_{base-0.1B}$	47.6±1.2	50.1±1.5	50.1±1	52.8±1.9	48.4±1.0	32.2±2.4
$GPT2_{medium-0.3B}$	50.1±1.3	40.8±2.2	49.6±0.9	54.7±2.4	49.1±1.7	29.6±2.1
$\mathrm{GPT2}_{\mathrm{large}-0.8\mathrm{B}}$	69.6±1.0	20.2±1.7	50.4±1.0	50.1±2.7	46.9±1.5	33.5±1.3
$GPT_{NEO-1.3B}$	58.6±0.7	29.0±1.0	52.1±0.7	65.2±1.1	50.6±1.5	33.3±1.0
$GPT2_{xl-1.5B}$	51.9±1.5	26.6±0.7	52.6±0.7	60.6±1.2	45.8±1.3	34.0±1.0



Language models are not **universal** multitask learners

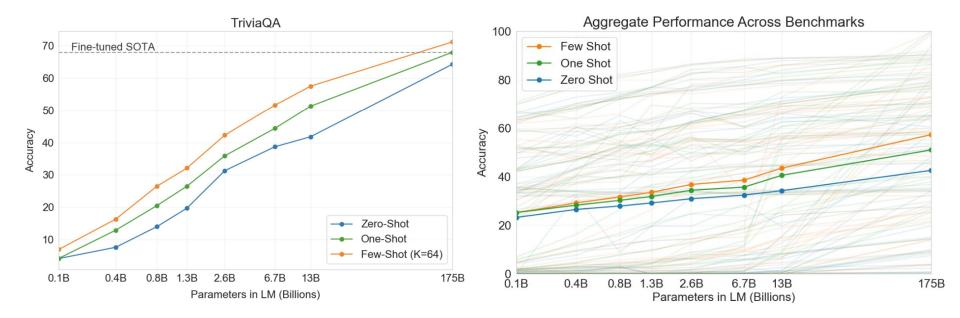
No model, out of 29, significantly outperforms majority baselines for these tasks

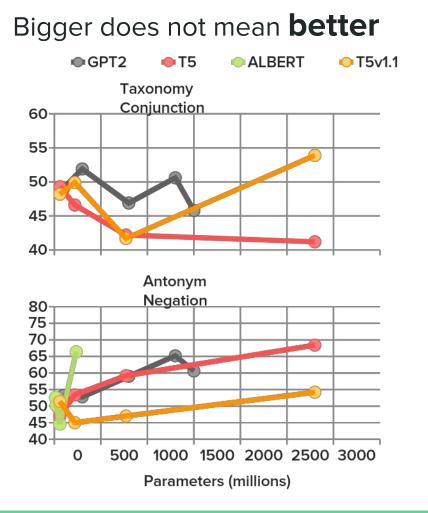
	Majority baseline	BERT base-large	RoBERTa large	DistilBERT	ALBERT base-XXL	BART large	T5 small-XL	UniLM base-large	GPT base-XL
Always-Never	36.1	13.3 - 22.5	13.5	15.0	15.0 - 37.9	14.3	10.7 - 34.3	15.5 - 19.2	9.0 - 31.3
Multi-hop Composition	34.0	33.2 - 33.8	28.0	33.4	14.0 - 34.0	33.8	33.8 - 37.8	33.3 - 34.9	32.6 - 34.0

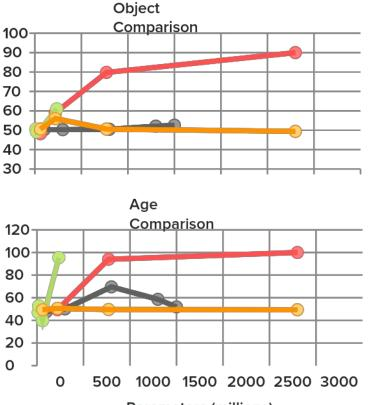
Always-Never: "A chicken [MASK] has horns"

Multi-hop Composition: "When comparing a 23, a 38 and a 31 year old, the [MASK] is oldest"

Scale in NLP







Parameters (millions)

Model properties are not predictive of model linguistic capabilities

In general, none of

- Parameter count
- Pre-training dataset size
- Model architecture
- Directionality
- Vocabulary size

• ...

seem to matter...?

	Params	Objective	Data Architecture		oLMpics score
BERT Large	340M	MLM + NSP	16Gb	Enc	44.0
RoBERTa Large	355M	MLM	<u>160Gb</u>	Enc	<u>57.9</u>
BART Large	406M	Sentence restoration	<u>160Gb</u>	Enc-Dec	46.9
T5 XL	2.8B	Seq2seq MLM + Sup	750Gb	Enc-Dec	59.1
ALBERT XXL	235M	MLM + SOP	16Gb	Enc	59.1
T51.1 XL	2.8B	Seq2seq MLM	750Gb	Enc-Dec	44.1

Some models **are** sensitive to negation

A robin is a... bird

A robin is not a... bird

	Majority baseline	BERT large	RoBERTa large	T5 XL	ALBERT XXL	GPT2 M (0.3B)	GPT2 XL (1.5B)	GPT NEO (1.3B)
Antonym Negation	50	51.0	74.4	<u>68.4</u>	66.4	52.8	60.06	65.2
NEG-LNAT (AFF/NEG)	50/50	75.0 /0.0	75.0 /12.5	37.5/ <u>50</u>	75.0 /12.5	50/ 62.5	62.5/37.5	65.2/25.0

ALBERT changes its predictions on NEG-LNAT after negation in only 5% of cases RoBERTa in **33%**

Conclusion

- Not much evidence of improved linguistic capabilities of pre-trained models in the last few years
- Model size, architecture, pre-training objective, dataset size, etc. don't seem to be predictive of linguistic capabilities
- Slight differences in optimization or masking strategy might be more important

Acknowledgements

Thanks to:

- My mentors Vladislav Lialin and Anna Rumshisky for their guidance and support
- Namrata Shivagunde for performing the GPT2 and UniLM experiments and helping adapt oLMpics to autoregressive models
- Dr. Gerovitch and the PRIMES program for giving me this research opportunity
- My parents

Questions?