Is single-mode lasing possible in an infinite periodic system?

Cite as: Appl. Phys. Lett. **117**, 051102 (2020); doi: 10.1063/5.0019353 Submitted: 22 June 2020 · Accepted: 22 July 2020 · Published Online: 3 August 2020



Mohammed Benzaouia,^{1,a)} D Alexander Cerjan,² D and Steven G. Johnson³

AFFILIATIONS

¹Department of Electrical Engineering and Computer Science, Massachusetts Institute of Technology, Cambridge, Massachusetts 02139, USA

²Department of Physics, Penn State University, State College, Pennsylvania 16801, USA

³Department of Mathematics, Massachusetts Institute of Technology, Cambridge, Massachusetts 02139, USA

^{a)}Author to whom correspondence should be addressed: medbenz@mit.edu

ABSTRACT

In this Letter, we present a rigorous method to study the stability of periodic lasing systems. In a linear model, the presence of a continuum of modes (with arbitrarily close lasing thresholds) gives the impression that stable single-mode lasing cannot be maintained in the limit of an infinite system. However, we show that nonlinear effects of the Maxwell–Bloch equations can lead to stable systems near threshold given a simple stability condition on the sign of the laser detuning compared to the band curvature. We examine band edge (1D) and bound-in-continuum (2D) lasing modes and validate our stability results against time-domain simulations.

Published under license by AIP Publishing. https://doi.org/10.1063/5.0019353

Many lasers rely on resonances in periodic systems, ranging from band edge modes of grated distributed-feedback (DFB) waveguides^{1,2} or photonic-crystal surface-emitting lasers (PCSELs)³⁻⁹ to more exotic bound-in-continuum (BiC) states.^{10,11} In this Letter, we address a fundamental question for periodic lasers: does stable single-mode lasing exist in an infinite periodic structure or does it inherently require the boundaries of a finite structure to stabilize? A number of theoretical works have studied lasing with periodic boundary conditions as in Fig. 1(left) and found lasing modes,^{12–17} but neglected a key concern: even if the structure and the lasing mode are periodic, stable lasing requires that arbitrary aperiodic electromagnetic perturbations [as in Fig. 1(right)] must decay rather than grow.^{18–20} At first glance, such stability may seem unlikely: any resonance in a periodic system is part of a continuum of resonances at different Bloch wavevectors with arbitrarily close lasing thresholds, and this seems to violate typical assumptions for stable lasing.²¹⁻²³ A finite-size structure discretizes the resonance spectrum and hence may suppress this problem, but instabilities have been observed in large enough finite periodic lasers where the resonances become very closely spaced.²⁴ Analogous transverse instabilities are known to occur in translation-invariant (period $\rightarrow 0$) lasers such as vertical-cavity surface-emitting lasers (VCSELs),²⁵ for which stability analysis has been performed with various assump-^{5,27} In fact, however, we show that single-mode lasing is possible tions.²⁰ even in infinite periodic structures for a range of powers above

threshold, by applying a Bloch adaptation of linear-stability analysis to the full Maxwell–Bloch equations.^{19,20} (Instabilities can still arise if our criteria are violated or from effects such as disorder not considered in this work.) We consider examples for both 1D DFB-like lasers and 2D BiC-based lasing,^{10,11,28} and validate our result against brute-force time-domain simulations.^{29,30} Using perturbation theory (in the supplementary material), we also obtain a simple condition for stability near threshold of low-loss resonances and confirm it numerically: the sign of the laser detuning from the gain frequency should match the sign of the band curvature at threshold.

We consider lasing systems described by the semi-classical Maxwell–Bloch equations (with the rotating-wave approximation), which fully include nonlinear mode-competition effects (such as spatial hole-burning),³¹

$$-\nabla \times \nabla \times \mathbf{E}^{+} = \ddot{\mathbf{P}}^{+} + \epsilon_{c} \ddot{\mathbf{E}}^{+} + \sigma_{c} \dot{\mathbf{E}}^{+}$$
$$i\dot{\mathbf{P}}^{+} = (\omega_{a} - i\gamma_{\perp})\mathbf{P}^{+} + \gamma_{\perp}\mathbf{E}^{+}D \qquad(1)$$
$$\dot{D}/\gamma_{\parallel} = D_{0} - D + \operatorname{Im}(\mathbf{E}^{+*} \cdot \mathbf{P}^{+}),$$

where \mathbf{E}^+ is the positive-frequency component of the electric field (the physical field being given by $2\text{Re}[\mathbf{E}^+]$), \mathbf{P}^+ is the positive-frequency polarization describing the transition between two atomic energy levels (with frequency ω_a and linewidth γ_{\perp}), D is the population inversion (with relaxation rate γ_{\parallel}), D_0 is the pump strength, ϵ_c is the cold-cavity

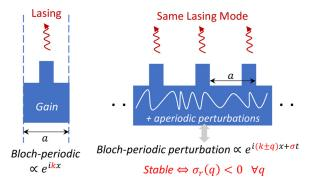


FIG. 1. We study the stability of a single Bloch-periodic lasing mode under aperiodic perturbations. The stability eigenproblem can be solved using Bloch theorem by writing perturbations as a general Bloch wave. The lasing mode is stable when real parts of the eigenvalues $\sigma(q)$ are negative for all wavevectors q.

real permittivity, and σ_c is a cold-cavity conductivity loss. Here, we are assuming that the orientation of the atomic transition is parallel to the electric field and have written all three fields in their natural units.¹⁹

A steady-state solution of these equations can be obtained via steady-state *ab initio* lasing theory (SALT), which is exact for single-mode lasing and approximate for multi-mode lasing with well-separated modes.^{21–23} For a periodic system, we consider a Bloch-mode steady-state solution $\mathbf{E}^+ = \mathbf{E}_{\mathbf{k}} e^{i(\mathbf{k}\cdot\mathbf{x}-\omega t)}$ satisfying the stationary $(\dot{D} = 0)$ SALT equation,

$$\Theta_{\mathbf{k}} \mathbf{E}_{\mathbf{k}} = \omega_{\mathbf{k}}^{2} \bigg[\epsilon_{c} + i \frac{\sigma_{c}}{\omega_{\mathbf{k}}} + \Gamma(\omega_{\mathbf{k}}) D_{\mathbf{k}} \bigg] \mathbf{E}_{\mathbf{k}}, \tag{2}$$

where $\Gamma(\omega) = \gamma_{\perp}/(\omega - \omega_a + i\gamma_{\perp})$, $\mathbf{P}_{\mathbf{k}} = \Gamma(\omega_{\mathbf{k}})D_{\mathbf{k}}\mathbf{E}_{\mathbf{k}}$, $D_{\mathbf{k}} = D_0/(1 + |\Gamma(\omega_{\mathbf{k}})\mathbf{E}_{\mathbf{k}}|^2)$, and $\Theta_{\mathbf{k}} = e^{-i\mathbf{k}\cdot\mathbf{x}}\nabla \times \nabla \times e^{i\mathbf{k}\cdot\mathbf{x}}$ is a periodic operator.

Given this steady-state solution, one can then apply linearstability analysis to the full Maxwell–Bloch equations, linearizing arbitrary aperiodic perturbations $X = X_k + \delta X$, for $X \in \{E, P, D\}$, to determine whether perturbations δX exponentially grow (unstable) or shrink (stable).^{18–20} Here, our key point is that, because the linearized equations for the perturbations δX are periodic (for a Bloch-mode steady state), we can apply Bloch's theorem³² to decompose the perturbations themselves into Bloch-wave modes δE_q , solving a separate linear-stability eigenproblem for each wavevector **q**.

The well-known linear-stability analysis¹⁹ of the Maxwell–Bloch equations (1) proceeds as follows. Linearization of (1) in δX gives

$$\mathbf{0} = \Theta_{\mathbf{k}} \delta \mathbf{E} + d_{\omega}^{2} (\epsilon_{c} \delta \mathbf{E} + \delta \mathbf{P}) + d_{\omega} \sigma_{c} \delta \mathbf{E},$$

$$i \delta \dot{\mathbf{P}} = (\omega_{a} - \omega - i \gamma_{\perp}) \delta \mathbf{P} + \gamma_{\perp} (D_{\mathbf{k}} \delta \mathbf{E} + \mathbf{E}_{\mathbf{k}} \delta D), \qquad (3)$$

$$\delta \dot{D} / \gamma_{\parallel} = -\delta D + \operatorname{Im}(\mathbf{P}_{\mathbf{k}} \cdot \delta \mathbf{E}^{*} + \mathbf{E}_{\mathbf{k}}^{*} \cdot \delta \mathbf{P}),$$

where $d_{\omega} = (\frac{d}{dt} - i\omega)$. Splitting complex variables into real and imaginary parts yields a set of linear equations $(C\frac{d^2}{dt^2} + B\frac{d}{dt} + A)$ $u(\mathbf{x}, t) = 0,^{19}$ where $u = (\text{Re}(\delta \mathbf{E}), \text{Im}(\delta \mathbf{E}), \text{Re}(\delta \mathbf{P}), \text{Im}(\delta \mathbf{P}), \delta D)$, and *A*, *B*, and *C* are operator matrices readily obtained from (3). Stability analysis consists of looking for solutions of the form $u = \text{Re}(Ue^{\sigma t})$, which leads to a quadratic eigenproblem,

$$(A + B\sigma + C\sigma^2)U = 0.$$
⁽⁴⁾

The sign of ${\rm Re}(\sigma)$ determines the stability of the single-mode solution. 19

Since the operators *A*, *B*, and *C* are periodic in our case, however, we can use Bloch's theorem to further simplify the problem: the eigenfunctions can be chosen in the Bloch form $U = U_{\mathbf{q}}e^{i\mathbf{q}\cdot\mathbf{x}}$, where $U_{\mathbf{q}}$ is periodic. The eigenvalues $\sigma(\mathbf{q}, D_0)$ then determine the stability: if there exists a wavevector \mathbf{q} so that $\operatorname{Re}(\sigma(\mathbf{q}, D_0)) > 0$, then the single-mode solution is unstable at the pump rate D_0 , with exponential growth at the wavevector $\mathbf{k} \pm \mathbf{q}$. Since (*A*, *B*, *C*) are real, we also have $\sigma(\mathbf{q}, D_0) = \sigma(-\mathbf{q}, D_0)^*$, so we need only consider one side of \mathbf{q} within the Brillouin zone.

We can now use this method to study a simplified model for a DFB laser formed by a 1D photonic crystal with alternating layers of equal thickness and dielectric constants equal to 1 and 3 (Fig. 2). We assume a uniform conductivity loss $\sigma_c = 0.001\omega_a$ and a two-level gain medium with $\omega_a a/2\pi c = 0.31$ and $\gamma_{\perp} a/2\pi c = 0.008$. Figure 2 shows part of the band diagram, with ω_a chosen near the first band edge. For every wavevector k of the first band, we compute the pump threshold D_t defined as the lowest pump rate D_0 that compensates the loss and leads to a real eigenfrequency ω_k in (2). As expected, the smallest D_t is obtained at the band edge $k = \pi/a$ of the first band, which we, therefore, take to be the first lasing mode. However, as discussed earlier, D_t varies continuously with k and other modes are expected to reach threshold for arbitrary close values of the pump in the linear model.

In order to study the stability of the lasing band edge mode, we first solve the steady-state nonlinear equation (2) at higher pump values with a Newton–Raphson solver as described in Ref. 23. We then use the obtained steady-state solution to solve the stability eigenproblem (4) for different pump values. The results are summarized in Fig. 3. First, note that the single mode solution is stable close to threshold, unlike a linear model (Fig. 2). This can be attributed to the

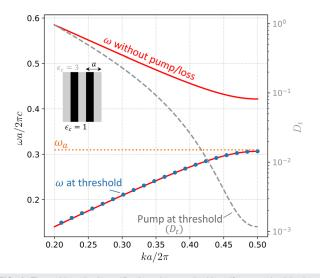


FIG. 2. The cold cavity is a 1D photonic crystal with uniform conductivity loss $\sigma_c = 0.001\omega_a$. The two-level gain medium is characterized by $\omega_a a/2\pi c = 0.31$ and $\gamma_\perp a/2\pi c = 0.008$. The frequency (dots) and pump (dashed lines) at the lasing threshold are computed for modes of the first band. The minimum pump at threshold is obtained at the band edge $ka = \pi$. In the absence of gain, the decay rate for the band edge mode is equal to $\kappa \approx 5.8 \times 10^{-5} (2\pi c/a)$.

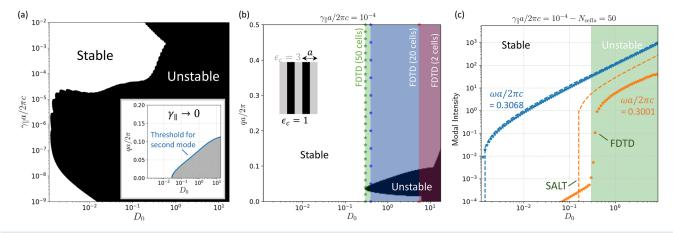


FIG. 3. (a) Stability region obtained from Maxwell–Bloch stability eigenproblem as a function of γ_{\parallel} and pump strength D_0 . The inset shows the pump threshold of the second lasing mode using multimode SALT (assuming that one first mode at $ka = \pi$ is lasing). This represents the limit $\gamma_{\parallel} \rightarrow 0$ of the stability eigenproblem. (b) Detailed stability map for $\gamma_{\parallel}a/2\pi c = 10^{-4}$ as a function of q. We compare results to FDTD simulations using a finite supercell with periodic boundary conditions (unstable in shaded regions), initialized with the SALT solution plus ~1% noise and checking stability after ~10⁵ optical periods. Stars show the allowed q due to the finite supercell ($2\pi \ell/aN_{cells}$). (c) Modal intensity of lasing modes with FDTD ($N_{cells} = 50$) and multimode SALT (assuming second lasing mode at $q = 4\pi/50a$).

nonlinear gain saturation, which prevents arbitrary close modes from reaching threshold. In general, the stability of the laser depends on the relationship between the decay rates of the three fields, γ_{\perp} for **P**, γ_{\parallel} for *D*, and κ for **E**, the decay rate of the cavity in the absence of gain.³³ When two (or more) of these decay rates become similar, we notice a sharp reduction of D_0 for the onset of instability (in this case, $\gamma_{\parallel} \sim \kappa$).

Stability can also be studied using a multimode SALT by including the first lasing mode in the gain saturation and computing the pump threshold for a second lasing mode as a function of k [inset of Fig. 3(a)]. In particular, this coincides with the results from the stability eigenproblem in the limit $\gamma_{\parallel} \rightarrow 0$. Solving (3) for $\gamma_{\parallel} \rightarrow 0$ is indeed equivalent to having $\delta D \rightarrow 0$ and δX being a solution to SALT equation. As can be seen in the inset of Fig. 3(a), the nonlinear gain saturation pushes the threshold of the arbitrary close modes $(q \rightarrow 0)$ to a higher pump value compared to what is expected from a linear model. However, this multimode SALT predicts a second lasing mode that is arbitrary close to the first lasing mode, which is outside the domain of validity of SALT. Furthermore, the instability onset depends rather strongly on γ_{\parallel} , emphasizing the need for a full Maxwell–Bloch stability analysis.

In order to check the stability of the lasing mode close to threshold for a general system, we use perturbation theory to compute $\sigma(q, D_0)$ near $(0, D_t)$. Analytical details are shown in the supplementary material, using methods similar to those developed in Ref. 20. In the case of small loss, we obtain a simple approximate condition for stability near threshold: the band curvature $\operatorname{Re}(\frac{d^2\omega}{dk^2})$ and the laser detuning $(\omega_t - \omega_a)$ should have the same sign at threshold. When lasing at the band edge, this is equivalent to requiring ω_a to lie inside the bandgap.

We now validate the results of stability analysis against finitedifference time-domain (FDTD) simulations^{29,30} with a finite supercell and periodic boundary conditions. We initialize the simulation fields with the SALT solution plus additional noise and analyze whether the system remains in the same steady-state at later times. Note that for a supercell with N_{cells} periods, only a finite set of values for *q* is allowed $(= 2\pi \ell/aN_{\text{cells}} \text{ for } \ell = 0, \dots, N_{\text{cells}} - 1)$. Figure 3(b) shows a perfect match between the two computations. In particular, the instability onset for the FDTD simulations corresponds to the value of the pump D_0 for which at least one allowed q reaches the instability region obtained from the stability eigenproblem (4). Once instability is reached, a second lasing mode starts. This second lasing mode corresponds to the first q that hits the instability region. However, the new

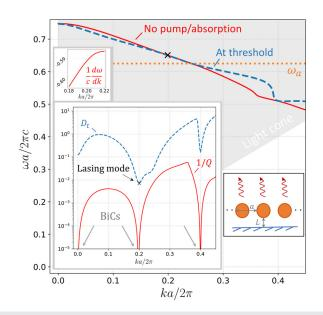


FIG. 4. The inset shows a 2D array of cylindrical rods with diameter = 0.7*a*, $\epsilon_c = 2.58$, $\sigma_c = 0.001\omega_a$, and a separation L = 1.078a to a perfect mirror. Gain inside the rods is characterized by $\omega_a a/2\pi c = 0.625$ and $\gamma_{\perp} a/2\pi c = 0.01$. Three BiCs are shown at $ka = 0, 0.4\pi, 0.8\pi$. The minimum pump at threshold D_t is obtained at $ka = 0.4\pi$, which is the first lasing mode. In the absence of gain, the decay rate for this mode is equal to $\kappa \approx 8 \times 10^{-5} (2\pi c/a)$. The top inset shows a positive band curvature at threshold.

lasing solution is not accurately described by two-mode SALT [Fig. 3(c)] because the small frequency difference violates the SALT assumptions (exact in the limit $\gamma_{\parallel} \rightarrow 0$). In particular, the inset of Fig. 3(a) shows that the threshold of the multimode SALT (for $q = 4\pi/50a$) does not match the actual threshold for the stability eigenproblem. As N_{cells} increases, the second lasing frequency becomes arbitrary close to the first mode, requiring an ever-smaller γ_{\parallel} for the multimode SALT approach to be viable. On the other hand, for a fixed N_{cells} , the multimode SALT approach becomes increasingly accurate for smaller γ_{\parallel} . The two-mode regime here also exhibits a chaotic behavior, typical in certain classes of lasers.³³

We next consider a 2D (E_z -polarized) example to study the stability of a BiC lasing mode. The structure is a periodic line of surface rods placed at a distance *L* from a perfect-metal boundary (Fig. 4, inset), which is known to have multiple BiCs.²⁸ BiCs are characterized by a quality factor $Q \rightarrow \infty$ in the absence of an external pump and absorption loss, as seen in the inset. As in the previous 1D example,

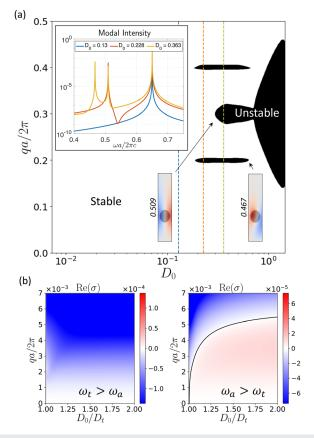


FIG. 5. (a) Result from stability eigenproblem. The shaded region indicates instability. The inset shows FDTD results using a supercell with 20 unit cells and periodic boundary conditions. Plots show the Fourier transform of the electric field at a point near a rod. Small insets show the eigenvectors obtained from (4) along with their frequencies $\omega a/2\pi c$. They do match modes obtained in the linear regime (below threshold) at $ka = 0.8\pi$ and $ka = \pi$. (b) Re(σ) as a function of q and D_0/D_t for different transition frequencies $\omega_a a/2\pi c = 0.625, 0.675$). The threshold lasing frequency $\omega_t a/2\pi c$ is maintained at ≈ 0.65 . The system is unstable near threshold when the laser detuning ($\omega_t - \omega_a$) has the opposite sign to the band curvature. The black solid line corresponds to Re(σ) = 0.

we compute the pump threshold D_t at different wavevectors k and find the lasing mode corresponding to the smallest D_t . In this example, the first lasing mode corresponds to the BiC at $ka = 0.4\pi$, with D_t $\approx 7 \times 10^{-3}$ and a lasing frequency $\omega_t a/2\pi c \approx 0.65$. The results of the stability analysis are shown in Fig. 5(a) for $\gamma_{\parallel}a/2\pi c = 5 \times 10^{-3}$. We first note that the lasing mode is stable near threshold and that instability occurs at a higher pump value D_0 [Fig. 5(b, left)]. This matches our condition for stability near threshold (positive band curvature and laser detuning). As clear from the corresponding q and eigenfrequencies, instabilities at higher pump correspond to modes that become active at $ka = 0.8\pi$ (BiC) and $ka = \pi$ (guided mode). A comparison between our stability results and FDTD simulations is shown in Fig. 5(a, inset), where we plot the Fourier transform of the electric field at a given point outside a rod for different pump values. The number and frequencies of lasing modes match our stability computations. Finally, in order to confirm our simple stability condition, we study the same system with a larger ω_a corresponding to a negative laser detuning. As shown in Fig. 5(b, right), the lasing system is indeed not stable for any value of pump above threshold. Such instabilities may arise in very large systems (small *q*).

The method presented in this Letter gives a rigorous answer to the fundamental question of stable lasing in infinite periodic systems and provides practical guidance in the form of theoretical criterion for stability. If these criteria are satisfied, the main theoretical challenges for future work are to analyze the effects of boundaries (which we expect are negligible for sufficiently large systems) and manufacturing disorder (which must eventually limit single-mode lasing).

See the supplementary material for analytical details of perturbation theory.

This work was supported in part by the U.S. Army Research Office through the Institute for Soldier Nanotechnologies under Award No. W911NF-18-2-0048.

DATA AVAILABILITY

The data that support the findings of this study are available within the article and its supplementary material.

REFERENCES

- ¹H. Kogelnik and C. Shank, "Stimulated emission in a periodic structure," Appl. Phys. Lett. **18**, 152–154 (1971).
- ²]. E. Carroll, J. Whiteaway, D. Plumb, and R. Plumb, *Distributed Feedback Semiconductor Lasers* (IET, 1998), Vol. 10.
- ³M. Imada, S. Noda, A. Chutinan, T. Tokuda, M. Murata, and G. Sasaki, "Coherent two-dimensional lasing action in surface-emitting laser with triangularlattice photonic crystal structure," Appl. Phys. Lett. 75, 316–318 (1999).
- ⁴M. Meier, A. Mekis, A. Dodabalapur, A. Timko, R. Slusher, J. Joannopoulos, and O. Nalamasu, "Laser action from two-dimensional distributed feedback in photonic crystals," Appl. Phys. Lett. **74**, 7–9 (1999).
 ⁵S. Noda, M. Yokoyama, M. Imada, A. Chutinan, and M. Mochizuki,
- ³S. Noda, M. Yokoyama, M. Imada, A. Chutinan, and M. Mochizuki, "Polarization mode control of two-dimensional photonic crystal laser by unit cell structure design," Science **293**, 1123–1125 (2001).
- ⁶Y. Kurosaka, S. Iwahashi, Y. Liang, K. Sakai, E. Miyai, W. Kunishi, D. Ohnishi, and S. Noda, "On-chip beam-steering photonic-crystal lasers," Nat. Photonics 4, 447 (2010).
- ⁷W. Zhou, M. Dridi, J. Y. Suh, C. H. Kim, D. T. Co, M. R. Wasielewski, G. C. Schatz, T. W. Odom *et al.*, "Lasing action in strongly coupled plasmonic nano-cavity arrays," Nat. Nanotechnol. 8, 506 (2013).

- ⁸K. Hirose, Y. Liang, Y. Kurosaka, A. Watanabe, T. Sugiyama, and S. Noda, "Watt-class high-power, high-beam-quality photonic-crystal lasers," Nat. Photonics 8, 406–411 (2014).
- ⁹D. Zhao, S. Liu, H. Yang, Z. Ma, C. Reuterskiöld-Hedlund, M. Hammar, and W. Zhou, "Printed large-area single-mode photonic crystal bandedge surfaceemitting lasers on silicon," Sci. Rep. 6, 18860 (2016).
- ¹⁰A. Kodigala, T. Lepetit, Q. Gu, B. Bahari, Y. Fainman, and B. Kanté, "Lasing action from photonic bound states in continuum," Nature 541, 196 (2017).
- ¹¹S. T. Ha, Y. H. Fu, N. K. Emani, Z. Pan, R. M. Bakker, R. Paniagua-Domínguez, and A. I. Kuznetsov, "Directional lasing in resonant semiconductor nanoantenna arrays," Nat. Nanotechnol. **13**, 1042–1047 (2018).
- ¹²S.-L. Chua, Y. Chong, A. D. Stone, M. Soljačić, and J. Bravo-Abad, "Low-threshold lasing action in photonic crystal slabs enabled by Fano resonances," Opt. Express 19, 1539–1562 (2011).
- ¹³S. Wuestner, A. Pusch, K. L. Tsakmakidis, J. M. Hamm, and O. Hess, "Overcoming losses with gain in a negative refractive index metamaterial," Phys. Rev. Lett. **105**, 127401 (2010).
- ¹⁴R. Marani, A. D'Orazio, V. Petruzzelli, S. G. Rodrigo, L. Martín-Moreno, F. J. García-Vidal, and J. Bravo-Abad, "Gain-assisted extraordinary optical transmission through periodic arrays of subwavelength apertures," New J. Phys. 14, 013020 (2012).
- ¹⁵M. Dridi and G. C. Schatz, "Model for describing plasmon-enhanced lasers that combines rate equations with finite-difference time-domain," JOSA B 30, 2791–2797 (2013).
- ¹⁶J. Cuerda, F. Rüting, F. García-Vidal, and J. Bravo-Abad, "Theory of lasing action in plasmonic crystals," Phys. Rev. B **91**, 041118 (2015).
- ¹⁷S. Droulias, A. Jain, T. Koschny, and C. M. Soukoulis, "Novel lasers based on resonant dark states," Phys. Rev. Lett. **118**, 073901 (2017).
- ¹⁸P. Glendinning, Stability, Instability and Chaos: An Introduction to the Theory of Nonlinear Differential Equations (Cambridge University Press, 1994), Vol. 11.
- ¹⁹S. Burkhardt, M. Liertzer, D. O. Krimer, and S. Rotter, "Steady-state ab initio laser theory for fully or nearly degenerate cavity modes," Phys. Rev. A 92, 013847 (2015).

- ²⁰D. Liu, B. Zhen, L. Ge, F. Hernandez, A. Pick, S. Burkhardt, M. Liertzer, S. Rotter, and S. G. Johnson, "Symmetry, stability, and computation of degenerate lasing modes," Phys. Rev. A **95**, 023835 (2017).
- ²¹H. E. Türeci, A. D. Stone, and B. Collier, "Self-consistent multimode lasing theory for complex or random lasing media," Phys. Rev. A 74, 043822 (2006).
- ²²L. Ge, R. J. Tandy, A. D. Stone, and H. E. Türeci, "Quantitative verification of ab initio self-consistent laser theory," Opt. Express 16, 16895–16902 (2008).
- ²³S. Esterhazy, D. Liu, M. Liertzer, A. Cerjan, L. Ge, K. Makris, A. Stone, J. Melenk, S. Johnson, and S. Rotter, "Scalable numerical approach for the steady-state ab initio laser theory," Phys. Rev. A **90**, 023816 (2014).
- ²⁴Y. Liang, T. Okino, K. Kitamura, C. Peng, K. Ishizaki, and S. Noda, "Mode stability in photonic-crystal surface-emitting lasers with large $\kappa_{1D}L$," Appl. Phys. Lett. **104**, 021102 (2014).
- ²⁵K. Iga and H. Li, Vertical-Cavity Surface-Emitting Laser Devices (Springer, 2003).
- ²⁶M. San Miguel, Q. Feng, and J. V. Moloney, "Light-polarization dynamics in surface-emitting semiconductor lasers," Phys. Rev. A 52, 1728 (1995).
- 27 P. Mandel and M. Tlidi, "Transverse dynamics in cavity nonlinear optics (2000-2003)," J. Opt. B 6, R60 (2004).
- ²⁸C. W. Hsu, B. Zhen, S.-L. Chua, S. G. Johnson, J. D. Joannopoulos, and M. Soljačić, "Bloch surface eigenstates within the radiation continuum," Light 2, e84 (2013).
- ²⁹A. F. Oskooi, D. Roundy, M. Ibanescu, P. Bermel, J. D. Joannopoulos, and S. G. Johnson, "MEEP: A flexible free-software package for electromagnetic simulations by the FDTD method," Comput. Phys. Commun. **181**, 687–702 (2010).
- ³⁰A. Cerjan, A. Oskooi, S.-L. Chua, and S. G. Johnson, "Modeling lasers and saturable absorbers via multilevel atomic media in the Meep FDTD software: Theory and implementation," arXiv:2007.09329 (2020).
- ³¹H. Haken, Laser Light Dynamics (North-Holland, Amsterdam, 1986), Vol. 2.
- ³²M. Tinkham, Group Theory and Quantum Mechanics (Courier Corporation, 2003).
- 33J. Ohtsubo, Semiconductor Lasers: Stability, Instability and Chaos (Springer, 2012), Vol. 111.

Supplementary Material Is single-mode lasing possible in an infinite periodic system?

Mohammed Benzaouia,¹ Alexander Cerjan,² and Steven G. Johnson³

¹Department of Electrical Engineering and Computer Science,

Massachusetts Institute of Technology, Cambridge, MA 02139, USA.

²Department of Physics, Penn State University, State College, PA 16801, USA.

³Department of Mathematics, Massachusetts Institute of Technology, Cambridge, MA 02139, USA.

In the main text, we showed how to apply numerical stability analysis to evaluate the stability of any lasing mode for any given system. In this supplementary material, we obtain general analytical results for the specific question of stability near lasing threshold.

In particular, we use perturbation theory to compute the stability eigenvalues $\sigma(q = q_0 + \delta k, d)$ for small δk , where $D_0 = D_t(1 + d^2)$ with D_t being the pump at threshold, for points q_0 where $\sigma(q_0, 0) = 0$. We validate our semianalytical results against brute-force stability eigenvalues computed as in the main text, showing excellent agreement. The perturbation theory is particularly subtle due to eigenvalue crossings that result in "critical lines" where σ changes form, and these are also reproduced in the numerical validation. The final result is a formula that determines stability near threshold in terms of simple integrals of the threshold lasing mode. In the limit of low-loss resonances, this result further simplifies to a criterion relating band curvature to gain detuning as mentioned in the main text.

I. PERTURBATION ANALYSIS

In all systems, we have by definition $\sigma(0,0) = 0$. For reciprocal systems, the mode at -k also reaches threshold at D_t so that $\sigma(\pm 2k, 0) = 0$ [1]. Note that this last case does not have to considered when k and -k are separated with lattice vectors, as for example when lasing at a band edge or at the center of the Brillouin zone. We first give a detailed derivation in the case $q_0 = 0$, and then present the results for $q_0 = \pm 2k$.

The stability eigenproblem is given by $(A_q + B\sigma + C\sigma^2) U_q = 0$, where:

with $\Delta_{k,q}^r = -e^{-iqx} \operatorname{Re}(\Theta_k) e^{iqx} + \epsilon_c \omega^2$, $\Delta_{k,q}^i = -e^{-iqx} \operatorname{Im}(\Theta_k) e^{iqx} + \sigma_c \omega$, $\mathbf{E}^r = \operatorname{Re}(\mathbf{E})$ and $\mathbf{E}^i = \operatorname{Im}(\mathbf{E})$. For brevity of notation, we removed the subscript k from ω_k , \mathbf{E}_k , \mathbf{P}_k , D_k , but vectors still refer to the periodic part of Bloch terms. The SALT mode can be expanded in d, as for example done in Ref. \square In particular, we have:

$$\omega \approx \omega_t + \omega_2 d^2, \ \mathbf{E} \approx d \frac{a \mathbf{E}_+}{\Gamma_t}, \quad |a|^2 = \frac{G_D + \omega_2 H}{I}, \ \omega_2 = -\mathrm{Im}\left(\frac{G_D}{I}\right) / \mathrm{Im}\left(\frac{H}{I}\right)$$
(S2)

where \mathbf{E}_+ (resp. \mathbf{E}_-) is a solution to the linear SALT equation at threshold with Bloch vector k (resp. -k). G_D , I and H are given by:

$$G_{C} = \int d\mathbf{x} (\epsilon_{c} + i\sigma_{c}\omega_{t}) \mathbf{E}_{-} \cdot \mathbf{E}_{+}, \ G_{D} = \int d\mathbf{x} D_{t} \mathbf{E}_{-} \cdot \mathbf{E}_{+}, \ I = \int d\mathbf{x} D_{t} |\mathbf{E}_{+}|^{2} \mathbf{E}_{-} \cdot \mathbf{E}_{+}, \ H = \frac{1}{\omega_{t}^{2} \Gamma_{t}} \frac{\partial}{\partial \omega_{t}} \left[\omega_{t}^{2} \left(G_{C} + G_{D} \Gamma_{t} \right) \right]$$
(S3)

Note that there is an arbitrary choice for the phase of a. To simplify some computations, we take $a\Gamma_t^*$ to be real.

Operators A_q , B and C can then be expanded in $(\delta k = q - q_0, d)$:

$$A_q \approx A_{00} + A_{01}d + A_{02}d^2 + A_{10}\delta k + A_{20}\delta k^2, \quad B \approx B_0 + B_2d^2, \quad C = C_0.$$
(S4)

As a result, eigenvalues and eigenvectors can be expanded in the same way:

$$U_q \approx \sum_{i,j \le 2} U_{ij} \delta k^i d^j, \quad \sigma \approx \sum_{i,j \le 2} \sigma_{ij} \delta k^i d^j.$$
(S5)

A crucial point that we confirm later, is that σ is *not* necessarily analytical at $(q_0, 0)$ since there is a degeneracy. So equation (S5) is not valid inside a ball around $(\delta k, d) = (0, 0)$. Instead, we have different expansion coefficients depending on the path $(\delta k, d)$.

We first consider $q_0 = 0$. The zeroth-order stability problem is equivalent to the threshold SALT equation at k. Because real and imaginary parts of the field are split, we have two degenerate eigenvectors v_p corresponding to $\sigma_{00} = 0$, where:

$$v_p = \left(\operatorname{Re} \left(\mathbf{e}_p^+ \right), \ \operatorname{Im} \left(\mathbf{e}_p^+ \right), \ D_t \operatorname{Re} \left(\Gamma_t \mathbf{e}_p^+ \right), \ D_t \operatorname{Im} \left(\Gamma_t \mathbf{e}_p^+ \right), \ 0 \right),$$
(S6)

for $\mathbf{e}_{1,2}^+ = \mathbf{E}_+$, $i\mathbf{E}_+$. We also need solutions w_p to the transverse problem $w_p^t A_{00} = 0$ given by:

$$w_{p} = \left(\operatorname{Re}\left(\mathbf{e}_{p}^{-}\right), -\operatorname{Im}\left(\mathbf{e}_{p}^{-}\right), \frac{\omega_{t}^{2}}{\gamma_{\perp}} \operatorname{Re}\left(\Gamma_{t}\mathbf{e}_{p}^{-}\right), -\frac{\omega_{t}^{2}}{\gamma_{\perp}} \operatorname{Im}\left(\Gamma_{t}\mathbf{e}_{p}^{-}\right), 0 \right),$$
(S7)

where $e_{1,2}^- = E_-, iE_-$.

We now have $U_{00} = b_1 v_1 + b_2 v_2$, where b_p are to be determined by degenerate perturbation theory. As we will see later, the coefficients b_p depend on the path $(\delta k, d)$. To simplify notations, we note $\overline{M} = \begin{bmatrix} w_j^t M v_p \end{bmatrix}_{jp}$ for a given operator matrix M. The first order perturbation equations are given by:

$$\begin{array}{ll} (\delta k) & (B_0\sigma_{10} + A_{10})U_{00} + A_{00}U_{10} = 0 \ \rightarrow \ A_{10}b = -\sigma_{10}B_0b \\ (d) & (B_0\sigma_{01} + A_{01})U_{00} + A_{00}U_{01} = 0 \ \rightarrow \ \bar{A}_{01}b = -\sigma_{01}\bar{B}_0b. \end{array}$$

$$(S8)$$

It is straightforward to show that $\bar{A}_{01} = 0$, $\bar{B}_0 = -\text{Im}\left(\omega_t^2\Gamma_t HM\right)$ and $\bar{A}_{10} = i\text{Im}\left(LM\right)$, where $M = \begin{pmatrix} 1 & i \\ i & -1 \end{pmatrix}$ and $L = -\int d\mathbf{x} \mathbf{E}_- \cdot \partial_q \Theta_{k+q} \mathbf{E}_+$ (in particular, $-\partial_q \Theta_{k+q} = 2i \ e^{-ikx} \nabla e^{ikx}$ for $\mathbf{E} = \mathbf{E}_z \mathbf{z}$ waves). We then have:

$$\sigma_{01} = 0, \quad \sigma_{10} = i \frac{L}{\omega_t^2 \Gamma_t H} \text{ or } \sigma_{10} = i \left(\frac{L}{\omega_t^2 \Gamma_t H}\right)^*.$$
(S9)

Since 0 is a maximum of $\operatorname{Re}[\sigma(\delta k, 0)]$, σ_{01} is purely imaginary and the two eigenvalues are identical. So $\bar{A}_{10} + \sigma_{10}\bar{B}_0 = 0$ and b is not determined by first order equations. Note that $i\sigma_{10}$ is simply the slope of $\omega(k)$ at the lasing k. We can also see that:

$$U_{01} = -\sum b_p g_p + \sum c_l v_l, \quad U_{10} = -\sum b_p A_{00}^{-1} (\sigma_{10} B_0 + A_{10}) v_p + \sum \tilde{c}_l v_l, \quad (S10)$$

where $g_p^5 = 2D_t \operatorname{Re} \left(\Gamma_t a^* \mathbf{e}_p^+ \cdot \mathbf{E}_+^* \right)$ and the first fourth components of g_p are zero. c_l and \tilde{c}_l are arbitrary complex coefficients that will not affect our results. Note also that the fifth component of U_{10} is equal to zero.

The second order perturbation equations are now given by:

$$\begin{aligned} (\delta kd) & \sigma_{11}B_0U_{00} + (A_{10} + \sigma_{10}B_0)U_{01} + A_{01}U_{10} + A_{00}U_{11} = 0 \\ (\delta k^2) & (A_{20} + \sigma_{20}B_0 + \sigma_{10}^2C)U_{00} + (A_{10} + \sigma_{10}B_0)U_{10} + A_{00}U_{20} = 0 \\ (d^2) & (A_{02} + \sigma_{02}B_0)U_{00} + A_{01}U_{01} + A_{00}U_{02} = 0. \end{aligned}$$
(S11)

We start by solving the three equations independently. From results of first-order perturbation we can see that $w_j^t(A_{10} + \sigma_{10}B_0)U_{01} = 0$ and $w_j^tA_{01}U_{10} = 0$. The equation of order δkd then gives $\sigma_{11} = 0$.

Multiplying the equation of order δk^2 by w_i^t we get:

$$-\sigma_{20}\bar{B}_{0}b = \left(\bar{A}_{20} + \sigma_{10}^{2}\bar{C} + \bar{P}\right)b = \operatorname{Re}\left(XM\right)b, \quad \text{where } P = (\sigma_{10}B_{0} + A_{10})A_{00}^{-1}(\sigma_{10}B_{0} + A_{10}), \tag{S12}$$

where eigenvalues are simply related to the curvature of $\omega(k)$ at the lasing $k (= i\sigma_{20})$:

$$\sigma_{20} = i \frac{X}{\omega_t^2 \Gamma_t H} \quad \text{or} \quad \sigma_{20} = -i \left(\frac{X}{\omega_t^2 \Gamma_t H}\right)^*, \quad b = (1, \mp i). \tag{S13}$$

The degeneracy is artificially due to the separation of the real and imaginary parts of the field, so X can be easily recovered from the non-degenerate perturbation theory of $\omega(k)$ in k. We obtain:

$$X = \int d\mathbf{x} \, \mathbf{E}_{-} \cdot \Box \mathbf{E}_{+}, \ \Box = \partial_{q}^{2} \Theta_{k+q} - \frac{\sigma_{10}^{2}}{2} \partial^{2} G + (i \partial_{q} \Theta_{k+q} + \sigma_{10} \partial G) (-\Theta_{k} + G)^{-1} (i \partial_{q} \Theta_{k+q} + \sigma_{10} \partial G),$$

$$G(\omega_{t}) = \omega_{t}^{2} \left[\epsilon_{c} + i \frac{\sigma_{c}}{\omega_{t}} + D_{t} \Gamma(\omega_{t}) \right] \text{ and } \partial_{q}^{2} \Theta_{k+q} = -I \text{ for } \mathbf{E} = \mathbf{E}_{z} \mathbf{z} \text{ waves.}$$
(S14)

Finally, multiplying the equation of order d^2 by w_i^t we get (using $a\Gamma_t^* = a^*\Gamma_t$):

$$-\sigma_{02}\bar{B}_{0}b = \left(\bar{A}_{02} - \bar{Q}\right)b, \text{ with } \bar{Q} = \left[w_{j}^{t}A_{01}g_{p}\right]_{jp} = \operatorname{Re}\left[\omega_{t}^{2}\Gamma_{t}|a|^{2}I\left(M'+M\right)\right] \text{ and } \bar{A}_{02} = 0,$$
(S15)

where $M' = \begin{pmatrix} 1 & -i \\ i & 1 \end{pmatrix}$. The eigenvalues are then given by:

$$\sigma_{02} = 0, \ b = (0,1) \ \text{or} \ \sigma_{02} = 2|a|^2 \text{Im}\left(\frac{I}{H}\right), \ b = (-\text{Im}[I/H], \text{Re}[I/H]).$$
 (S16)

We see that we obtain different eigenvectors in (S13) and (S16). This means that the expansion in (S5) depends on the path $(\delta k, d)$. If $d = o(\delta k)$, the expansion is determined by (S13); while it is determined by (S16) if $\delta k = o(d)$. A critical behaviour is obtained along the linse $\delta k = \alpha d$ for which the second order term is given by $\sigma_2 d^2$ and the three equations in (S11) have to be combined. In this case, the second order perturbation eigenproblem becomes:

$$-\sigma_2 \bar{B}_0 b = \left[\alpha^2 \operatorname{Re}\left(XM\right) - \bar{Q}\right] b, \tag{S17}$$

and the eigenvalues are given by:

$$\sigma_2 = \operatorname{Im}\left(\alpha^2\theta + \eta_I\right) \pm \sqrt{|\eta_I|^2 - \left[\operatorname{Re}\left(\alpha^2\theta + \eta_I\right)\right]^2}, \quad \theta = -\frac{X}{\omega_t^2 \Gamma_t H}, \quad \eta_I = |a|^2 \frac{I}{H}.$$
(S18)

Note that θ is simply the band curvature at threshold $(\omega(k) \approx \omega_t + i\sigma_{10}\delta k + \theta\delta k^2)$.

The presence of the square root function clearly shows the non-analyticity of σ . In particular, the there is an eigenvalue crossing for $\alpha_c^2 = (-\text{Re}(\eta_I) \pm |\eta_I|)/\text{Re}(\theta)$. The stability condition ($\sigma_2 \leq 0$) can also be immediately retrieved:

$$\alpha_s^2 = -2\operatorname{Re}\left(\eta_I/\theta\right) \le 0.$$
(S19)

We can simplify the stability condition in the limit of small loss. In this case, $H \approx 2\omega_t \int \epsilon_c \mathbf{E}_- \cdot \mathbf{E}_+ / \Gamma_t$, $\mathbf{E}_- \approx \mathbf{E}_+^*$ and $\operatorname{Im}(\theta) \approx 0$. The stability condition $\operatorname{Re}(\eta_I) \operatorname{Re}(\theta) + \operatorname{Im}(\eta_I) \operatorname{Im}(\theta) \ge 0$ becomes equivalent to:

$$\operatorname{Re}\left(\theta\right)\left(\omega_{t}-\omega_{a}\right)\gtrsim0.$$
(S20)

This means that the sign of the detuning $(\omega_t - \omega_a)$ should be the same as the sign of the band curvature (Re[θ]). For example, when lasing at a bandedge, this means that ω_a should be inside the bandgap.

As mentioned in the beginning of the section, in the case of degenerate lasing, the previous analysis should also be carried out at $q_0 = -2k$ (or equivalently at 2k). (Note that we are not considering the special case of a degeneracy that comes for a wavevector other than -k. However, this situation can be studied in a similar way by computing a perturbation expansion of σ around multiple adequate q_0 s.) It is easy to see that the solutions of the zeroth order problem $A_{-2k}U_{00} = 0$ are related to solutions of SALT at $k \pm 2k$. Two separate cases should then be considered.

a. $ka = \pi/2$: In this case, the problems at -k and 3k are equivalent (separated by a lattice vector) and the zeroth order problem is degenerate. The eigenvectors are given by:

$$v_p = e^{i\pi x/a} \left(\operatorname{Re} \left(e^{-i\pi x/a} \mathbf{e}_p^- \right), \ \operatorname{Im} \left(e^{-i\pi x/a} \mathbf{e}_p^- \right), \ D_t \operatorname{Re} \left(e^{-i\pi x/a} \Gamma_t \mathbf{e}_p^- \right), \ D_t \operatorname{Im} \left(e^{-i\pi x/a} \Gamma_t \mathbf{e}_p^- \right), \ 0 \right),$$
(S21)

while solutions of the transverse problem become:

$$w_p = e^{-i\pi x/a} \left(\operatorname{Re} \left(e^{i\pi x/a} \mathbf{e}_p^+ \right), -\operatorname{Im} \left(e^{i\pi x/a} \mathbf{e}_p^+ \right), \frac{\omega_t^2}{\gamma_\perp} \operatorname{Re} \left(e^{i\pi x/a} \Gamma_t \mathbf{e}_p^+ \right), -\frac{\omega_t^2}{\gamma_\perp} \operatorname{Im} \left(e^{i\pi x/a} \Gamma_t \mathbf{e}_p^+ \right), 0 \right).$$
(S22)

We now have $g_p^5 = 2D_t e^{i\pi x/a} \operatorname{Re} \left(\Gamma_t a^* e^{-i\pi x/a} \mathbf{e}_p^- \cdot \mathbf{E}_+^* \right)$ and $\bar{Q} = \operatorname{Re} \left[\omega_t^2 \Gamma_t |a|^2 (KM' + JM) \right]$, where:

$$J = \int d\mathbf{x} \ D_t(\mathbf{E}_+^* \cdot \mathbf{E}_-)(\mathbf{E}_+ \cdot \mathbf{E}_+) \text{ and } K = \int d\mathbf{x} \ e^{2i\pi x/a} D_t(\mathbf{E}_-^* \cdot \mathbf{E}_+)(\mathbf{E}_+ \cdot \mathbf{E}_+).$$
(S23)

We can then obtain the eigenvalues of the problem (S17) for $\delta k = q + 2k = \alpha d$:

$$\sigma_2 = \operatorname{Im}\left(\alpha^2\theta + \eta_J\right) \pm \sqrt{|\eta_K|^2 - \left[\operatorname{Re}\left(\alpha^2\theta + \eta_J\right)\right]^2}, \quad \eta_J = |a|^2 \frac{J}{H}, \quad \eta_K = |a|^2 \frac{K}{H}.$$
(S24)

The stability condition is now equivalent to:

$$\alpha_s^2 = -\operatorname{Re}\left(\frac{\eta_J}{\theta}\right) + \sqrt{\left|\frac{\eta_K}{\theta}\right|^2 - \left|\frac{\eta_J}{\theta}\right|^2 + \operatorname{Re}\left(\frac{\eta_J}{\theta}\right)^2} \text{ non-real or real negative.}$$
(S25)

b. $ka \neq \pi/2$: In this case, the problems at -k and 3k are different, and only -k has a solution. The zeroth order problem for $q_0 = -2k$ is now not degenerate and eigenvectors are given by:

$$v = (1, -i, D_t \Gamma_t, -i D_t \Gamma_t, 0) \mathbf{E}_-, w = \left(1, i, \frac{\omega_t^2 \Gamma_t}{\gamma_\perp}, i \frac{\omega_t^2 \Gamma_t}{\gamma_\perp}, 0\right) \mathbf{E}_+.$$
 (S26)

The dimension of our problem is now one and we have $g^5 = 2D_t\Gamma_t a^* \mathbf{E}^*_+ \cdot \mathbf{E}_-$, $\bar{B}_0 = 2i\omega_t^2\Gamma_t H$, $A_{20} = 2X$ and $\bar{Q} = 2\omega_t^2\Gamma_t |a|^2 J$. The unique eigenvalue of (S17) is now equal to:

$$\sigma_2 = -i(\theta\alpha^2 + \eta_J). \tag{S27}$$

This simply means that there is no eigenvalue crossing and that the expansion of σ does not depend on the path $(\delta k, d)$. Note that σ_2^* is also an eigenvalue around $q_0 = 2k$ (which is is simply due to the facts that our operators A, B and C are real as indicated in the main text). The stability condition is immediately given by:

$$\operatorname{Im}\left(\eta_{J}\right) \le 0,\tag{S28}$$

since we already have $\text{Im}(\theta) \leq 0$ ($\text{Im}[\omega(k)]$) has a maximum at k). Note that this stability condition is equivalent to having a stable lasing close to threshold for the *single* unit-cell problem.

Finally, some useful points to mention:

- We have $\eta_I = G_D/H + \omega_2$. It is also straightforward to use perturbation theory to show that $\omega_2^l = -G_D/H$ where ω_2^l is the slope (in $D_0/D_t - 1$) of the eigenfrequency of the linear problem at the threshold without gain saturation ($\omega^l \approx \omega_t + \omega_2^l(D_0/D_t - 1)$). By definition, threshold should be reached from below the real axis, so $\text{Im}(\omega_2^l) \ge 0$. Since ω_2 is real, we conclude that $\text{Im}(\eta_I) = -\text{Im}(\omega_2^l) \le 0$. This means that $\sigma_{02} \le 0$ and that the single unit-cell lasing problem is always stable near threshold in absence of degeneracy.
- For TM waves ($\mathbf{E} = \mathbf{E}_z \mathbf{z}$), we have I = J. This means that $\operatorname{Im}(\eta_J) \leq 0$ and that the single unit-cell lasing problem is also stable in the degenerate case when $k \neq \pi/2$. This is an analytical proof for part of the stability result conjectured in Ref. []]. Note that $k = \pi/2$ is equivalent to the condition $n = 4\ell$ in Ref. []].
- For TM waves and $k \neq \pi/2$, we conclude that $\sigma_2 \leq 0$ when expanding around -2k. So the stability is only determined by the expansion around $0 (-\text{Re}(\eta_I/\theta) \leq 0.)$

II. NUMERICAL VALIDATION

Here, we present a numerical validation of the analytical perturbation-theory results discussed in the previous section.

Figure S1 shows results for the 1d structure studied in the main text. Figs. S2-S3 are for the same structure, but with ω_a lying below the lasing band edge, outside the bandgap, leading to instability near threshold as predicted above. In both cases, the numerical simulations show near-perfect agreement with the analytical results.

Figures S5–S4 show results for the 2d structures presented in the main text with a positive and negative laser detuning, respectively. Again, numerical simulations are in agreement with the analytical results.

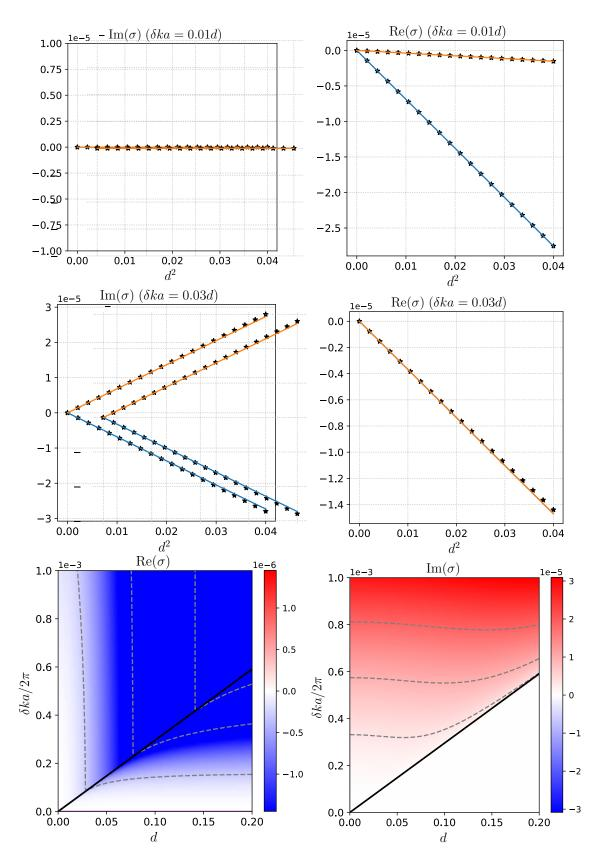


FIG. S1. Same 1d structure in the main text. Numerical simulation (stars and dashed contour lines) are in agreement with analytical results (solid lines). Since the lasing mode is at a bandedge, we have $\sigma_{10} = 0$. Black line corresponds to $\delta ka = \alpha_c d$ and represents the line of eigenvalue crossing (transition from two real to two complex conjugate eigenvalues). $\alpha_c \approx 0.018$ and $\alpha_s^2 \approx -4.2 \times 10^{-4}$.

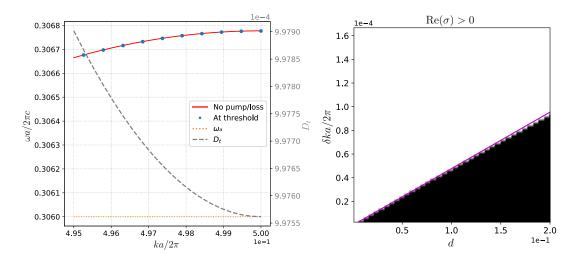


FIG. S2. Same 1d structure in the main text but with $\omega_a a/2\pi c = 0.306$ and $\gamma_{\perp}/2\pi c = 0.08$. The lasing mode is still at the band edge but the laser detuning $(\omega_t - \omega_a)$ is now positive.

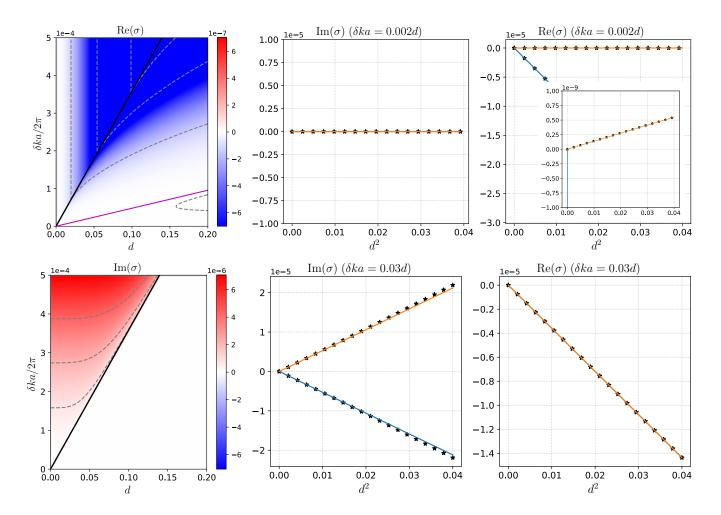


FIG. S3. Same 1d structure studied in the main text but with $\omega_a a/2\pi c = 0.306$ and $\gamma_{\perp}/2\pi c = 0.08$. Numerical simulation (stars and dashed contour lines) are in agreement with analytical results (solid lines). Black line corresponds to $\delta ka = \alpha_c d$ and represents the line of eigenvalue crossing (transition from two real to two complex conjugate eigenvalues). Magenta solid line corresponds to $\delta k = \alpha_s d$ from analytical perturbation results and matches $\operatorname{Re}(\sigma) = 0$ from numerical simulation. $\alpha_c \approx 0.022$ and $\alpha_s \approx 3 \times 10^{-3}$.

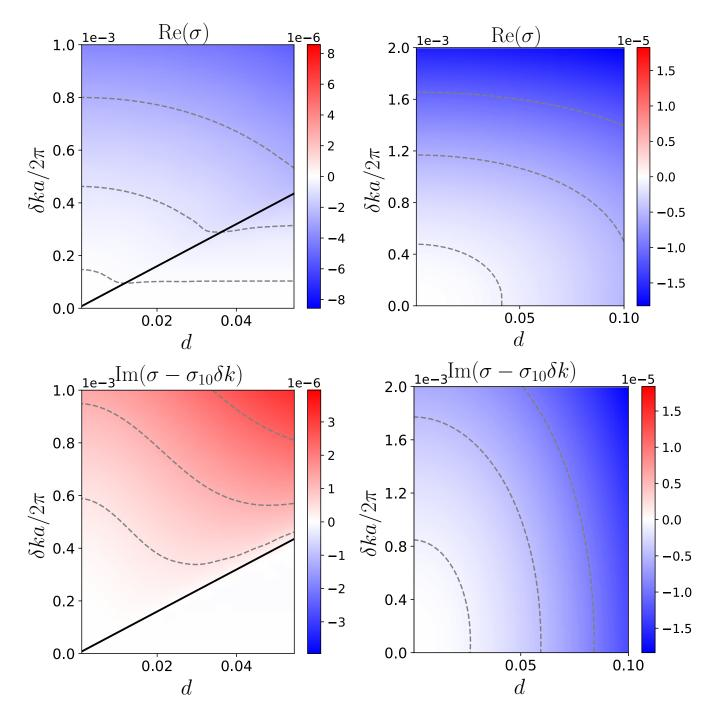


FIG. S4. Same 2d structure in the main text with $\omega_a a/2\pi c = 0.625$ and $\omega_t a/2\pi c \approx 0.65$. Left: $q_0 = 0$. Right: $q_0 = -2k$. Contour lines (dashed) are from numerical simulation. Black solid line corresponds to $\delta k = \alpha_c d$ from analytical perturbation results and represents the line of eigenvalue crossing (transition of $\sigma - \sigma_{10} \delta k$ from two real to two complex conjugate eigenvalues) when expanding around $q_0 = 0$. The analytical line matches results of numerical simulation. Expansion around -2k does not show a critical line in agreement with perturbation theory (case $ka \neq \pi/2$). We have $\alpha_c \approx 0.05$, $\alpha_s^2 \approx -0.018$ and $\sigma_{10} \approx 0.59i$ when expanding around $q_0 = 0$ (opposite sign for $i\sigma_{10}$ when expanding around $q_0 = -2k$).

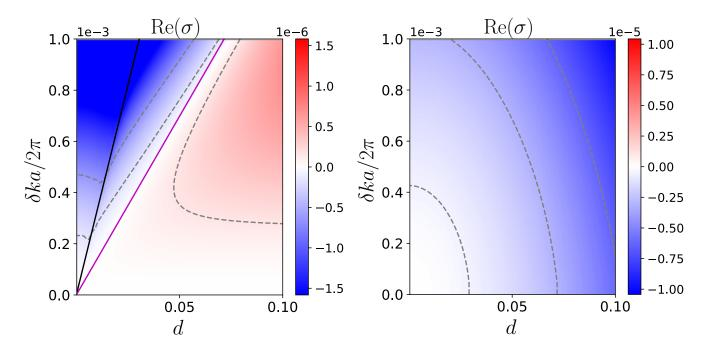


FIG. S5. Same 2d structure in the main text with $\omega_a a/2\pi c = 0.675$. Left: $q_0 = 0$. Right: $q_0 = -2k$. The lasing mode is slightly shifted to $ka/2\pi \approx 0.1944$ but still with $\omega_t a/2\pi c \approx 0.65$. Contour lines (dashed) are from numerical simulation. Black solid line corresponds to $\delta k = \alpha_c d$ and magenta solid line corresponds to $\delta k = \alpha_s d$ from analytical perturbation results when expanding around $q_0 = 0$. Majenta line (analytical) matches Re (σ) = 0 from numerical simulation. Expansion around -2k does not show a critical line in agreement with perturbation theory (case $ka \neq \pi/2$). We have $\alpha_c \approx 0.21$, $\alpha_s \approx 0.088$ and $\sigma_{10} \approx 0.59i$ when expanding around $q_0 = 0$ (opposite sign for $i\sigma_{10}$ when expanding around $q_0 = -2k$).

 D. Liu, B. Zhen, L. Ge, F. Hernandez, A. Pick, S. Burkhardt, M. Liertzer, S. Rotter, and S. G. Johnson, Symmetry, stability, and computation of degenerate lasing modes, Physical Review A 95, 023835 (2017).