A FIBONACCI ARRAY

RICHARD P. STANLEY

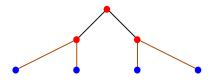
1. INTRODUCTION

We will define a certain numerical array, which we call the *Fibonacci* array \mathfrak{F} , and will state some properties of this array related to Fibonacci numbers and the golden mean. Proofs are omitted; for further details see the reference at the end of this article.

Define a diagram as follows. At the top there is a single vertex (or point or node), denoted T (for "top"). Now continue recursively using the following rules:

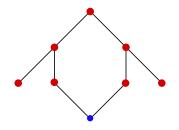
- (P1) Each vertex is connected to exactly two vertices in the row below.
- (P2) The diagram is planar, i.e., edges cannot cross.
- (P3) Given a vertex t and the two adjacent vertices u, v to t in the row below, complete this figure to a hexagon by adding a vertex u' below and adjacent to u, a vertex v' below and adjacent to v, and a vertex w below and adjacent to both u' and v'.

Thus the first step is to add two vertices below T: \checkmark We cannot add a vertex below both of the two bottom vertices, because we must complete to a hexagon, not a quadrilateral. Since the two bottom vertices must each be adjacent to two vertices below, at the next step we get

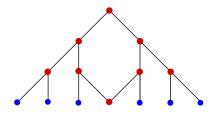


Now we add a vertex adjacent to the two middle vertices on the bottom row in order to complete to a hexagon:

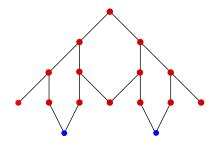
Date: February 17, 2024.



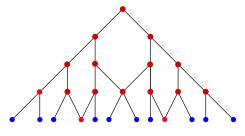
Add remaining vertices on bottom row so that rule (P1) is satisfied:



Complete the two hexagons:



Add remaining vertices on bottom row:



Continuing in this manner produces a diagram consisting of infinitely many levels. We denote this diagram by \mathcal{D} . The top element T is defined to be at level 0. The two vertices immediately below T are at level one, etc. The number of vertices at the levels $0, 1, 2, \ldots$ is $1, 2, 4, 7, 12, 20, 33, 54, \ldots$ In fact, the number of vertices at level n is $F_{n+3}-1$, where F_i denotes a Fibonacci number (defined by $F_1 = F_2 = 1$ and $F_{i+1} = F_i + F_{i-1}$ for $i \geq 2$). This gives the first glimpse of the connection of our diagram with Fibonacci numbers.

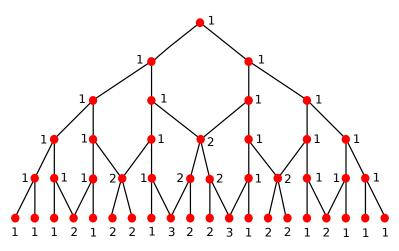


FIGURE 1. The Fibonacci array \mathfrak{F}

The next step is to attach a positive integer (a label) to each vertex of \mathcal{D} by the following recursive procedure. The top element T is labelled 1. Once we have labelled all the vertices at level n, label a vertex v at level n + 1 by the sum of the labels of the elements on level n that are adjacent to v. This procedure is analogous to the usual recursive definition of Pascal's triangle¹. A nonrecursive description of the label of a vertex v is that the label is equal to the number of paths from T to v (along the edges of the diagram \mathcal{D}). We denote the resulting labelled diagram by \mathfrak{F} , called the *Fibonacci array*. Figure 1 shows the levels 0 to 5 of \mathfrak{F} .

2. The numbers $\binom{n}{k}$

What are the numbers appearing in \mathfrak{F} ? Let $\langle {}^n_k \rangle$ denote the *k*th number on level *n* of \mathfrak{F} , beginning with k = 0. Thus for instance from Figure 1 we see that

$$\begin{pmatrix} 5\\0 \end{pmatrix} = \begin{pmatrix} 5\\1 \end{pmatrix} = \begin{pmatrix} 5\\2 \end{pmatrix} = 1, \ \begin{pmatrix} 5\\3 \end{pmatrix} = 2, \begin{pmatrix} 5\\4 \end{pmatrix} = 1, \dots$$

The numbers ${\binom{n}{k}}$ may be regarded as "Fibonacci analogues" of the binomial coefficients ${\binom{n}{k}}$. The binomial coefficients satisfy the binomial theorem

(2.1)
$$\binom{n}{0} + \binom{n}{1}x + \binom{n}{2}x^2 + \dots + \binom{n}{n}x^n = (1+x)^n.$$

¹In fact, if we modify the rule (P3) by saying that we complete a vertex and the two adjacent vertices u, v to a quadrilateral rather than a hexagon and use the same labeling rule, then we obtain Pascal's triangle.

The numbers $\langle {n \atop k} \rangle$ satisfy

(2.2)
$$\begin{pmatrix} n \\ 0 \end{pmatrix} + \begin{pmatrix} n \\ 1 \end{pmatrix} x + \begin{pmatrix} n \\ 2 \end{pmatrix} x^2 + \dots + \begin{pmatrix} n \\ F_{n+3} - 2 \end{pmatrix} x^{F_{n+3}-2}$$
$$= (1 + x^{F_2})(1 + x^{F_3}) \cdots (1 + x^{F_{n+1}}),$$

a "Fibonacci analogue" of the binomial theorem. For instance,

$$(1+x)(1+x^2)(1+x^3)(1+x^5)$$

$$= 1 + x + x^{2} + 2x^{3} + x^{4} + 2x^{5} + 2x^{6} + x^{7} + 2x^{8} + x^{9} + x^{10} + x^{11},$$

so the labels on the fourth level of \mathfrak{F} are (1, 1, 1, 2, 1, 2, 2, 1, 2, 1, 1, 1).

3. Sums of powers of $\binom{n}{k}$

In Pascal's triangle the sum of the numbers on level n is 2^n . In symbols,

$$\binom{n}{0} + \binom{n}{1} + \dots + \binom{n}{n} = 2^n.$$

This formula follows from the fact that every number in Pascal's triangle is used twice in forming the next row. Alternatively, we can set x = 1 in the binomial theorem (2.1). Exactly the same reasoning applies to the Fibonacci array. Each number on some row is used twice in forming the next row, essentially a restatement of property (P1). Alternatively, we can set x = 1 in equation (2.2), so we get

(3.1)
$$\left\langle {n \atop 0} \right\rangle + \left\langle {n \atop 1} \right\rangle + \dots + \left\langle {n \atop F_{n+3} - 2} \right\rangle = 2^n.$$

The situation becomes more interesting when we consider powers ${\binom{n}{k}}^r$ of the entries. The main result is the following. Let r be a positive integer, and set

$$v_r(n) = \left\langle {n \atop 0} \right\rangle^r + \left\langle {n \atop 1} \right\rangle^r + \dots + \left\langle {n \atop n} \right\rangle^r.$$

Thus $v_1(n) = 2^n$, a restatement of equation (3.1). In general, $v_r(n)$ satisfies a linear recurrence with constant coefficients, i.e., there are integers $c_1, ..., c_k$ (which depend on r, as does k) such that

$$v_r(n) = c_1 v_r(n-1) + c_2 v_r(n-2) + \dots + c_k v_r(n-k)$$

4

for all $n \ge k$. For instance,

$$v_{2}(n) = 2v_{2}(n-1) + 2v_{2}(n-2) - 2v_{2}(n-3)$$

$$v_{3}(n) = 2v_{3}(n-1) + 4v_{3}(n-2) - 2v_{3}(n-3)$$

$$v_{4}(n) = 2v_{4}(n-1) + 7v_{4}(n-2) + 2v_{4}(n-4) - 2v_{4}(n-5)$$

$$v_{5}(n) = 2v_{5}(n-1) + 11v_{5}(n-2) + 8v_{5}(n-3)$$

$$+20v_{5}(n-4) - 10v_{5}(n-5).$$

Nothing like this is true for the ordinary binomial coefficients $\binom{n}{k}$.

NOTE (for readers with sufficient mathematical background). Define the power series $V_r(x) = \sum_{n\geq 0} v_r(n)x^n$. Since $v_r(n)$ satisfies a linear recurrence with constant coefficients, $V_r(x)$ is a rational function. For $1 \leq r \leq 6$ it is given by

$$V_{1}(x) = \frac{1}{1-2x}$$

$$V_{2}(x) = \frac{1-2x^{2}}{1-2x-2x^{2}+2x^{3}}$$

$$V_{3}(x) = \frac{1-4x^{2}}{1-2x-4x^{2}+2x^{3}}$$

$$V_{4}(x) = \frac{1-7x^{2}-2x^{4}}{1-2x-7x^{2}-2x^{4}+2x^{5}}$$

$$V_{5}(x) = \frac{1-11x^{2}-20x^{4}}{1-2x-11x^{2}-8x^{3}-20x^{4}+10x^{5}}$$

$$V_{6}(x) = \frac{1-17x^{2}-8x^{3}-88x^{4}-4x^{6}}{1-2x-17x^{2}-28x^{3}-88x^{4}+26x^{5}-4x^{6}+4x^{7}}.$$

Note that the numerator of $V_r(x)$ is the "even part" of the denominator. It was proved by Ilya Bogdanov that this fact continues to hold for any r (MathOverflow 457900).

4. Two consecutive levels

We now turn to a completely different aspect of \mathfrak{F} : the structure of two consecutive levels. Consider for instance levels four and five, shown as blue vertices in Figure 2. We obtain a sequence of three-vertex diagrams \bigwedge and five-vertex diagrams \bigwedge . Thus we can represent the structure of two consecutive levels as a sequence of 3's and 5's. For instance, rows 4 and 5 correspond to the sequence (3, 5, 3, 5, 5, 3, 5, 3). In general, the number of terms in the sequence corresponding to rows n and n + 1 is F_{n+2} .

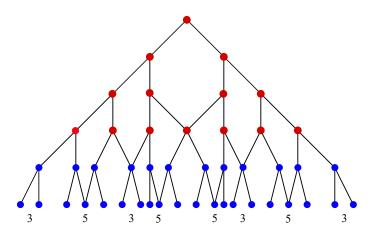


FIGURE 2. Levels four and five of \mathfrak{F}

How can we describe the sequence corresponding to levels n and n + 1? It is palindromic (reads the same backwards as forwards), so we only have to describe the first half. The result is that the kth term (beginning with k = 1) is given by

(4.1)
$$1 + 2\lfloor k\phi \rfloor - 2\lfloor (k-1)\phi \rfloor,$$

where $\phi = (1 + \sqrt{5})/2$, the golden mean. As usual, $\lfloor x \rfloor$ denotes the greatest integer $m \leq x$.

The numbers in equation (4.1), beginning with k = 1, are

$$(4.2) \qquad \gamma = (3, 5, 3, 5, 5, 3, 5, 3, 5, 5, 3, 5, 5, 3, 5, 5, 3, 5, 5, 3, 5, 5, ...)$$

The first four terms are 3, 5, 3, 5, agreeing with the description of the first half of levels 4 and 5.

The sequence (4.2) has several other descriptions.

- If we remove the first term, then the remaining sequence (5,3,5,5,3,5,...) is characterized by invariance under 3 → 5 and 5 → 53 (the *Fibonacci word* in the letters 3,5).
- We have $\gamma = 3z_1z_2z_3 \cdots$ (concatenation of words), where $z_1 = 5$, $z_2 = 35$, and $z_k = z_{k-2}z_{k-1}$ for $k \ge 3$:

 $(3) 5 \cdot 35 \cdot 535 \cdot 35535 \cdot 53535535 \cdots$

• If we replace 3 by 1 and 5 by 2 in γ , then we obtain the sequence that records the number of 5's between consecutive 3's in γ :

$$3 \underbrace{5}_{1} \underbrace{3}_{2} \underbrace{55}_{2} \underbrace{3}_{1} \underbrace{5}_{2} \underbrace{3}_{2} \underbrace{55}_{2} \underbrace{3}_{2} \underbrace{55}_{2} \underbrace{3}_{2} \underbrace{5}_{3} \underbrace{5}_{3} \underbrace{55}_{2} \underbrace{3}_{1} \underbrace{55}_{2} \underbrace{3}_{2} \cdots$$

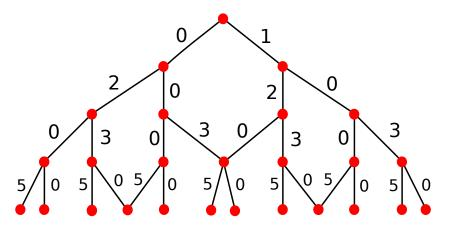


FIGURE 3. An edge labeling of \mathfrak{D}

5. An edge labelling

Label the edges of \mathfrak{D} as follows. The edges between levels 2k and 2k + 1 are labelled alternately $0, F_{2k+2}, 0, F_{2k+2}, \ldots$ from left to right. The edges between levels 2k - 1 and 2k are labelled alternately $F_{2k+1}, 0, F_{2k+1}, 0, \ldots$ from left to right. Figure 3 shows the first four levels of this labeling.

If t is a vertex in \mathfrak{D} , then the sum $\sigma(t)$ of the edge labels on any path from t to the top depends only on t, not on the choice of path. Figure 4 shows these sums for the points at level four. At level n we obtain the integers from 0 to $F_{n+2} - 2$ once each. As we go down a path from the top to level n, there are two choices for each step. These choices correspond exactly to expanding the product (2.2). For each of the n factors there are two choices: choose the constant term 1 or the monomial $x^{F_{i+1}}$.

Moreover, if *i* appears to the left of *j* at level *n*, then *i* appears to the left of *j* at all subsequent levels. Thus we can define a linear ordering, denoted \prec , on the nonnegative integers by letting $i \prec j$ if *i* appears to the left of *j* at some level *n* (and thus at all subsequent levels). Figure 4 shows that

$$7 \prec 2 \prec 10 \prec 5 \prec 0 \prec 8 \prec 3 \prec 11 \prec 6 \prec 1 \prec 9 \prec 4.$$

The order \prec on the nonnegative integers is *dense*, meaning that whenever $i \prec k$, there is some (hence infinitely many) j satisfying $i \prec j \prec k$. The description of this order is based on *Zeckendorf's theorem*, which says that every nonnegative integer has a unique representation as a sum of nonconsecutive Fibonacci numbers, where a summand equal to 1 is always taken to be F_2 . The description of the order \prec is a little

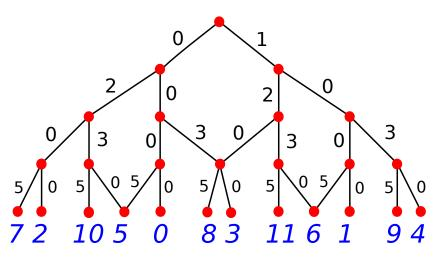


FIGURE 4. An ordering of the integers from 0 to 11

too complicated to describe here, but to give the flavor we give the condition for $n \succ 0$. Namely, let $n = F_{j_1} + \cdots + F_{j_s}$ be the Zeckendorf representation of n > 0, where $j_1 < \cdots < j_s$. Then $n \prec 0$ if j_1 is odd, while $n \succ 0$ if j_1 is even. For instance, $45 = 3 + 8 + 34 = F_4 + F_6 + F_9$. Since the first index (subscript) 4 is even, we have $45 \succ 0$.

REFERENCE. R. Stanley, Theorems and conjectures on some rational generating functions, *Europ. J. Math.*, to appear; arXiv:2101.02131.

Email address: rstan@math.mit.edu

Department of Mathematics, University of Miami, Coral Gables, FL 33124